### Welcome to #WCETWebcast

Date April 24, 2019

The webcast will begin shortly.

There is no audio being broadcast at this time.

An archive of this webcast will be available on the SAN website next week.

Youtube URL:

https://www.youtube.com/watch?v=4D5wEYjyGQI



# NC-SARA 2019 Data Reporting Requirements (Enrollments & Placements)

APRIL 24, 2019



#### Welcome!

Use the question box for questions and information exchange.

Archive, PowerPoint, and Resources will be available on the SAN website by next week

PowerPoint can be found on the SAN website on the webcast event page

Follow the Twitter feed: #WCETWebcast.



Cheryl Dowd
Director
State Authorization Network (SAN)
WCET
cdowd@wiche.edu



Dan Silverman
Assistant Director
State Authorization Network (SAN)
WCET
dsilverman@wiche.edu







## Questions from the Audience

If you have a question during the presentation, please add your questions to the question box.

We will monitor the question box and have time for Q&A at the end of each section.





#### **Presenters**



Marianne Boeke, Ph.D.

Associate Director, Policy Research & State Support mboeke@nc-sara.org 303-242-5037



CEO & Solution Architect
Ascension Consulting Group
Terri@AscensionConsultingGroup.com
720-252-9956









#### It's Data Time!

### 2019 Data Reporting: Enrollment & Out-of-State Learning Placements

**April 24, 2019** 

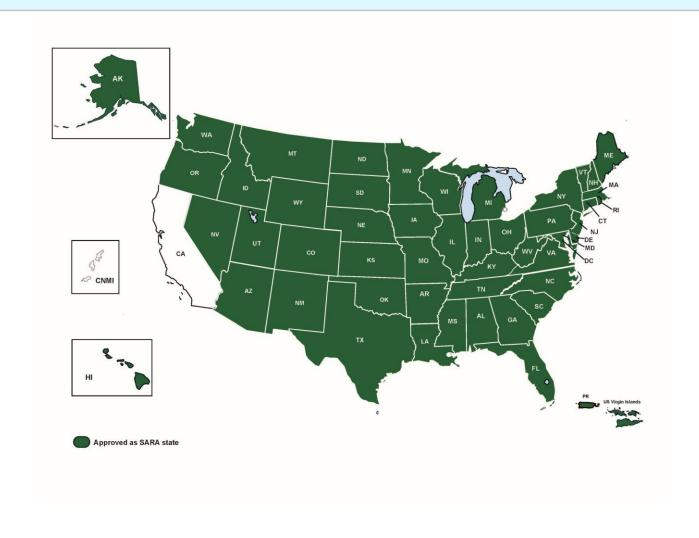
### **Agenda**



- The Current SARA Landscape.
- DATA Summary of 2018
- What's New & Notable for 2019.
- Enrollment Reporting.
- Out-of-State Learning Placement (OOSLP) Reporting.
- Frequently Asked Questions.
- Questions/Discussion.

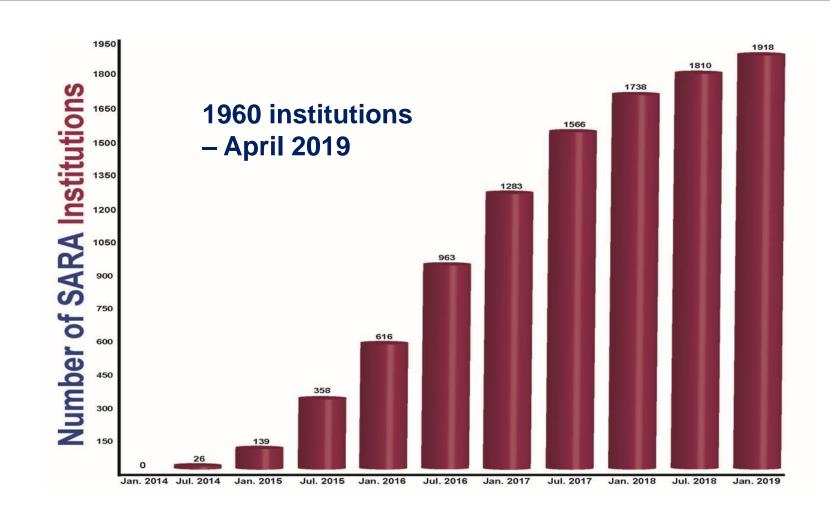
### SARA Overview The Current SARA Landscape





### SARA Overview The Current SARA Landscape










#### Why is data collection important?

- Transparency:
  - Which institutions are enrolling online students?
  - Where are those students located?
- Measuring the impact of SARA:
  - Now have 3 years of online enrollment data.
  - Reports on the website.



### **SARA DATA Overview of 2018 Enrollment**



#### **Institutions Reporting**

	Number of Institutions Reporting	% Increase from Prior Year
2016	867	
2017	1,477	70.4%
2018	1,791	21.3%



#### **Reported Enrollments**

	Reported SARA Enrollment	Reported Non- SARA Enrollment	Reported Total Enrollment	% Change from Prior Year Total Enrollment
2016	697,618	159,685	857,303	
2017	970,548	200,177	1,170,725	36.6%
2018	1,084,008	141,014	1,225,022	4.6%

### **SARA DATA Overview of 2018 Enrollment**



#### **Enrollment by Sector**

Sector	Reported SARA State Enrollment	Reported Non- SARA State Enrollment	Total Reported Enrollment	% of Total Reported Enrollment
Independent/For-				
Profit	391,802	50,387	442,189	36.1%
Private				
Non-Profit	456,102	51,297	507,309	41.4%
Public	236,188	39,330	275,518	22.5%
Tribal	6	-	6	0.0%
Total	1,084,008	141,014	1,225,022	100.0%





#### **Out-of-State Learning Placements:**

- Clinicals/student teaching/internships.
- Voluntary for 2018 Required for 2019.
- Important parts of many academic programs.
- Number/extent of such placements are of interest:
  - Educators
  - Practitioners
  - Licensing bodies
  - State regulators



### SARA DATA Overview Out-of-State Learning Placements



#### **2018 Summary:**

- 297 institutions reported student placements
- 16% of SARA participating institutions reported
- 32,931 total placements reported
- We got a lot of feedback:
  - · Comments on Webform
  - WCET Annual Meeting Working Session
  - State Portals/Regional Directors



#### What's New & Notable?



- 2019 Data Reporting Handbook provides guidance and reporting instructions.
- Report Distance Education Enrollment from Home State.
- Report Out-of-State Learning Placements (OOSLP).
  - ✓ OOSLP Reporting Does NOT include Home State.
- Enrollment Form Includes All Territories.
- Use Comments Fields to Report Anomalies and/or Concerns.
- Reporting Window: May 14-June 4, 2019.



### **Enrollment Reporting**

#### Three general points of guidance:

- 1. Report enrollments as you do to IPEDS including associated definitions, etc.;
- 2. Enlist the help of the person who does your institution's reporting to IPEDS (because they are intimately familiar with the world according to IPEDS'); and
- 3. If in doubt, use your best professional judgment, exercised within the spirit and intent of SARA.





Determine **Who** will coordinate reporting internally.

- All SARA contacts will receive the e-mail.
- One Link with 2 Tabs--Enrollment & OOSLP online reporting forms.





Enrollments	Out-of-State Placements	
Reporting Period		NEBHE
2018 - 2019	•	NC- SARA WICHE

NC-SARA 2019 Annual Enrollment Reporting
Reporting Institution





NC-SARA 2019 Annual Enrollment Reporting

Reporting Institution

#### NC-SARA Annual Enrollment Reporting

SARA institutions will report the number of students enrolled exclusively in distance education delivered both in the home state of the institution and outside the home state of the institution.

This required data submission is based on the enrollment data your institution last fall reported to the Integrated Postsecondary Education Data System (IPEDS); for SARA, that data is to be disaggregated by the state, territory, or district in which the students reside. While every effort has been made to provide clear instructions, the variety of institutional practices in determining student location, tabulating enrollment data, and delivering distance education make perfectly accurate and consistent reporting across institutions unattainable at present. Please use your best judgment and adopt and document an approach that ensures your institution's reporting is consistent from year-to-year and captures the requested information.





#### **SARA State & Territories**

SARA States Total Enrollments - 0 Alabama (AL) Alaska (AK) Arkansas (AR) \* Colorado (CO) Arizona (AZ) Connecticut (CT) District of Columbia (DC) Delaware (DE) Florida (FL) Hawaii (HI) Georgia (GA) Iowa (IA) Idaho (ID) Illinois (IL) Indiana (IN) Kansas (KS) Kentucky (KY) Louisiana (LA)





#### **NON-SARA States and Territories**



Total Online Enrollments Reported 0





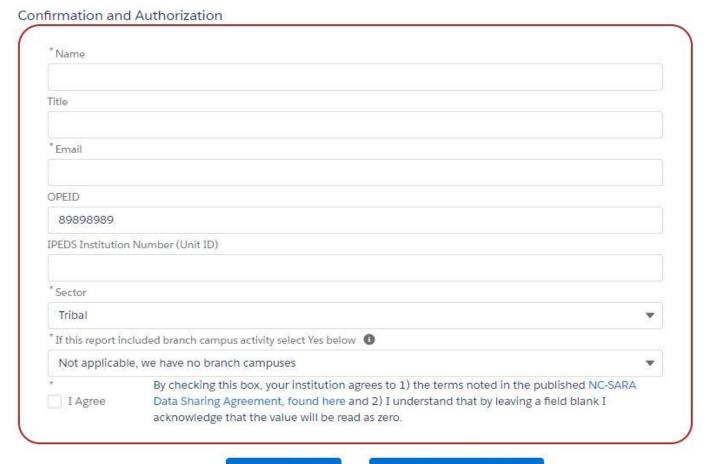
#### **Comments Field**







#### **Confirmation and Authorization**











#### **Out-of-State Learning Placements Examples:**

- Clinical Rotations
- Student Teaching
- Internships

Most often in health-related disciplines and Education, they are often a required part of obtaining a degree and/or license to practice a profession.

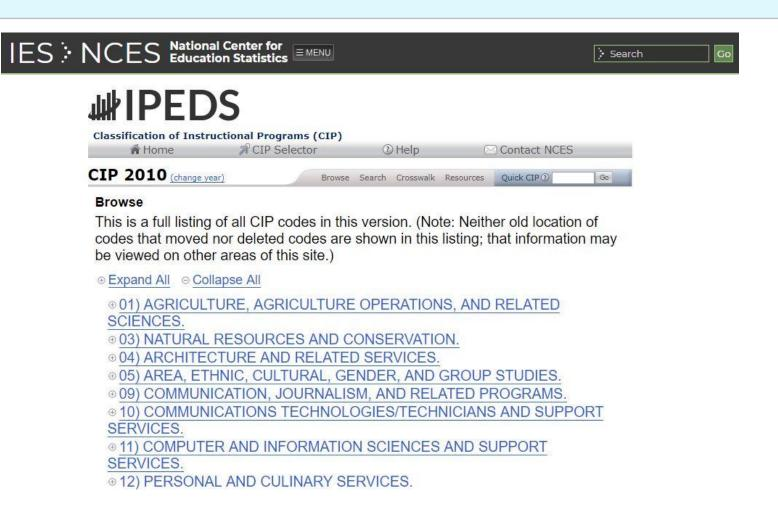


#### **CIP CODES**

- Classification of Instructional Programs (CIP) is to provide a taxonomic scheme that supports the accurate tracking, assessment, and reporting of fields of study and program completion activity.
- NC-SARA uses the 47 two-digit CIP codes that represent program areas.









#### Where are these numbers kept on campus?

- Start with Institutional Research.
- In the academic departments that have learning placements.
- Document your approach to ensure consistency each year.



#### **Criteria for Inclusion**

Report out-of-state placements that meet *all* the following criteria:

- 1. The placement is outside the "home state" of the SARA institution;
- 2. The placement involves the physical presence of the student at the out-of-state location(s);
- 3. The placement is an activity required for degree completion or professional licensure;
- 4. The placement is offered for credit and/or offered for a fee; and
- 5. The placement started between January 1, 2018, and December 31, 2018.



#### Example #1

Three University of Texas at El Paso (UTEP) nursing students each do a single clinical rotation at each of two hospitals in Las Cruces, New Mexico, and one rotation at a hospital in Phoenix, Arizona.

UTEP would report three placements in New Mexico and three placements in Arizona, all under CIP code 51, Health Professions and Related Programs.



#### Example #2

A student at University of Colorado at Denver (UCD) participated in an OOSLP in spring 2018 under CIP code 13 in Arkansas; this same student then participated in another OOSLP in fall 2018 under CIP code 46 in Washington. UCD would report two placements, one in each state.

If both learning placements were in the same state, both placements would be reported, one under each CIP Code.



Enrollments Out-of-State Placements			
Reporting Period ①		NEWS	
2018 - 2019	₩	NC- SEE	
	NC-SARA Annual Ou	ut-of-State Learning Placements Reporting	
		Reporting Institution	
Previous			Next
	This instit	ution has zero out-of-state placements to report	
		tion has zero out-or-state piacements to report	
	*CIP Type		
	None	₩.	
	*State	* Enrollment Count	
	None	• 0	
	Remove Entry		
	Sav	+ Add another CIP/State Enrollment	
Previous			Next



* State		* Enrollment Count	
Alabama	<b>V</b>	5	
Remove Entry			
S (4)			
*CIP Type			
None			254
* State		*Enrollment Count	
None	•	o	*
Remove Entry			



0	
Comments	



* Name		
Title		
*Email		
OPEID		
89898989		
IPEDS Institution	Number (Unit ID)	
* Sector		
Public		•
* If this report in	cluded branch campus activity select Yes below   1	
Not applicabl	le, we have no branch campuses	*
* I Agree	By checking this box, your institution agrees to the terms noted in the publis Sharing Agreement, found here.	shed NC-SARA Data





- What if my institution doesn't report to IPEDS?
  - ✓ Report as if you do.
- How do we report Military Students?
  - ✓ Report where the military student is taking the course.
- Do ED delays/changes affect NC-SARA annual data collection?
  - ✓ No.
- What definition of "distance education" should we use?
  - ✓ Use IPEDS definitions.



### **Questions from Participants**



#### Resources



**Marianne Boeke** 


mboeke@nc-sara.org

**Terri Taylor Straut** 

Terri@AscensionConsultingGroup.com



NC-SARA Website: www.nc-sara.org



### Questions from the Audience

#### **Contact Information**

#### Marianne Boeke, Ph.D.

Associate Director, Policy Research

& State Support

mboeke@nc-sara.org

303-242-5037

#### **Terri Taylor Straut, MBA**

**CEO & Solution Architect** 

Ascension Consulting Group

Terri@AscensionConsultingGroup.com

720-252-9956

### Learn More and Stay Connected

Visit the SAN website to learn more about our topic areas and research!

http://wcetSAN.wiche.edu

Join SAN: learn more about benefits, services and events:

http://wcetSAN.wiche.edu/ membership


State Authorization 101

About SAN

Membership

Events

Resources



### Learn More and Stay Connected

**WCET/SAN Advanced Topics Workshop** 

Update on HEA & Federal Rulemaking: The Impact on Institutional Compliance.

October 1-2, 2019
St. Louis, Missouri
Register Today!

**WCET 31st Annual Meeting** 

November 5-7,2019
SAN Coordinator Meeting Nov 4, 2019

Denver, Colorado
Information Available Here!





#### ADDITIONAL INFORMATION AND RESOURCES

Access to the resources discussed during this webcast, including the archive, will be available next week on the SAN Website.

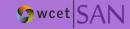
**Resources: Past Webinars** 

Colorado State University Michigan State
University

University of Missouri - Columbia/Mizzou Online

University of North Texas

### Thank you Supporting Members for your commitment to WCET and e-Learning



# Thank you WCET Annual Sponsors



